% Fund

35.87

44.92

T. Rowe Price Retirement 2055 Fund - I Class

03-31-25

Category

Target-Date 2055

Investment Objective & Strategy

From the investment's prospectus

The investment seeks the highest total return over time consistent with an emphasis on both capital growth and income

The fund invests in a diversified portfolio of other T. Rowe Price stock and bond mutual funds that represent various asset classes and sectors. Its allocation among T. Rowe Price mutual funds will change over time in relation to its target retirement date. The fund is managed based on the specific retirement year (target date 2055) included in its name and assumes a retirement age of 65.

Volatility and Risk Volatility as of 03-31-25 Low Moderate High Category

Risk Measures as of 03-31-25	Port Avg	Rel S&P 500	Rel Cat
3 Yr Std Dev	_		_
3 Yr Beta	_	_	_

Principal Risks

Inflation/Deflation, Emerging Markets, Foreign Securities, Loss of Money, Not FDIC Insured, Capitalization, Active Management, Market/Market Volatility, Equity Securities, Other, Restricted/Illiquid Securities, Underlying Fund/Fund of Funds, Management, Target Date

Important Information

Please refer to the Morningstar Disclosure and Glossary document contained in your plan's eligibility package for additional information. You may always access the most current version of the Disclosure and Glossary at https://www.voyaretirementplans.com/ fundonepagerscolor/DisclosureGlossary.pdf

Funds or their affiliates may pay compensation to Voya® affiliates offering a fund. Such compensation may be paid out of distribution, service and/or 12b-1 fees that are deducted from the fund's assets, and/or may be paid directly by the fund's affiliates. Any fees deducted from fund assets are discussed in the fund's prospectus and disclosed in the fund fact sheet. Because these fees are paid on an on-going basis, over time these fees will increase the cost of your investment and may cost you more than paying other types of sales charges. If offered through a retirement program, additional fees and expenses may be charged under that program, NOT A DEPOSIT. NOT FDIC INSURED. NOT INSURED BY ANY FEDERAL GOVERNMENT AGENCY. NOT GUARANTEED BY THE INSTITUTION. MAY GO DOWN IN VALUE.

Allocation of Stocks and Bonds % Allocation Bonds 80 Stocks 60 Cash 40 Other 20

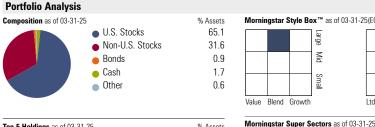
0

-10

Cyclical

w Sensitive


10




20

Top 5 Holdings as of 03-31-25	% Assets
T. Rowe Price Value Z	16.46
T. Rowe Price Growth Stock Z	13.95
T. Rowe Price US Large-Cap Core Z	10.25
T. Rowe Price Equity Index 500 Z	9.98
T. Rowe Price International Value Eq Z	8.38

30





-30

-20

→ Defensive	19.22
Morningstar F-I Sectors as of 03-31-25	% Fund
Government Government	28.11
O Corporate	6.77
★ Securitized	6.30
Municipal Municipal	0.03
🚅 Cash/Cash Equivalents	58.69
Derivative	0.09

Operations						
Gross Prosp Exp Ratio	0.46% of fund assets	Waiver Data	Туре	Exp. Date	%	
Net Prosp Exp Ratio	0.46% of fund assets	_	_	_	_	
Management Fee	0.46%					
12b-1 Fee	_	Portfolio Manager(s)				
Other Fee	0.00%	Wyatt Lee, CFA. Since 2015.				
Miscellaneous Fee(s)	Fee(s) 0.00%	Kimberly DeDominicis. Since 2019.				
Fund Inception Date	11-13-23					
Total Fund Assets (\$mil)	10,239.1	Advisor	T. Rov	we Price Associates, Ir	IC.	
Annual Turnover Ratio %	25.60	Subadvisor	_			
Fund Family Name	T. Rowe Price					

Notes

n

40

Years Until Retirement

The management fee will decline over time in accordance with a predetermined contractual fee schedule, which is set forth under "The Management Fee" in section 2 of the fund's prospectus, with any annual decrease occurring after the end of the fund's fiscal year. The fee schedule can only be changed with approval by the fund's Board of Directors, and, if required by SEC rules, the fund's shareholders.