# T. Rowe Price Retirement 2040 Fund - I Class


Category Target-Date 2040

# **Investment Objective & Strategy**

#### From the investment's prospectus

The investment seeks the highest total return over time consistent with an emphasis on both capital growth and income.

The fund invests in a diversified portfolio of other T. Rowe Price stock and bond mutual funds that represent various asset classes and sectors. Its allocation among T. Rowe Price mutual funds will change over time in relation to its target retirement date. The fund is managed based on the specific retirement year (target date 2040) included in its name and assumes a retirement age of 65.



## **Principal Risks**

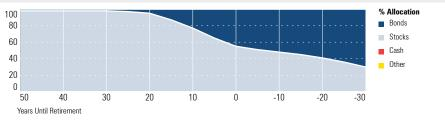
Lending, Inflation/Deflation, Emerging Markets, Foreign Securities, Loss of Money, Not FDIC Insured, Capitalization, Active Management, Market/Market Volatility, Bank Loans, Equity Securities, Other, Restricted/Illiquid Securities, Underlying Fund/Fund of Funds, Fixed-Income Securities, Management, Target Date

#### Important Information

Please refer to the Morningstar Disclosure and Glossary document contained in your plan's eligibility package for additional information. You may always access the most current version of the Disclosure and Glossary at https://www.voyaretirementplans.com/ fundonepagerscolor/DisclosureGlossary.pdf

Funds or their affiliates may pay compensation to Voya® affiliates offering a fund. Such compensation may be paid out of distribution, service and/or 12b-1 fees that are deducted from the fund's assets, and/or may be paid directly by the fund's affiliates. Any fees deducted from fund assets are discussed in the fund's prospectus and disclosed in the fund fact sheet. Because these fees are paid on an on-going basis, over time these fees will increase the cost of your investment and may cost you more than paying other types of sales charges. If offered through a retirement program, additional fees and expenses may be charged under that program. NOT A DEPOSIT. NOT FDIC INSURED. NOT INSURED BY ANY FEDERAL GOVERNMENT AGENCY. NOT GUARANTEED BY THE INSTITUTION. MAY GO DOWN IN VALUE.





% Assets

58.2

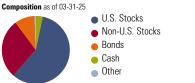
28.3

96

3.3

0.6

# **Portfolio Analysis**



Top 5 Holdings as of 03-31-25	5		% Assets				
T. Rowe Price Value Z			14.67				
T. Rowe Price Growth Stock Z T. Rowe Price US Large-Cap Core Z T. Rowe Price Equity Index 500 Z T. Rowe Price International Value Eq Z			12.59 9.35 9.18 7.56				
				Credit Analysis: % Bonds as	of 03	-31-25	
				AAA	64	BB	7
				AA	3	В	3
A	8	Below B	1				
BBB	12	Not Rated	1				
Operations							
Gross Prosp Exp Ratio		0.43% of fund assets					
Net Prosp Exp Ratio		0.43% of fund assets					
Management Fee		0.43%					
12b-1 Fee		_					
Other Fee		0.00%					
Miscellaneous Fee(s)		0.00%					
Fund Inception Date		11-13-23					
Total Fund Assets (\$mil)		24,178.4					
Annual Turnover Ratio %		26.70					
Fund Family Name		T. Rowe Price					

# Morningstar Style Box™ as of 03-31-25(E0) ; 03-31-25(F-I) Image: Style Box ™ as of 03-31-25(E0) ; 03-31-25(F-I) Image: Style Box ™ as of 03-31-25(E0) ; 03-31-25(F-I) Image: Style Box ™ as of 03-31-25(E0) ; 03-31-25(F-I) Image: Style Box ™ as of 03-31-25(E0) ; 03-31-25(F-I) Image: Style Box ™ as of 03-31-25(F-I)

Morningstar Super Sectors as of 03-31-25		% Fund
Cyclical		35.85
👐 Sensitiv	е	44.95
→ Defensiv	/e	19.20

Morningstar F-I Sectors as of 03-31-25	% Fund
📅 Government	44.70
🧿 Corporate	19.81
Securitized	12.83
😕 Municipal	0.10
😫 Cash/Cash Equivalents	22.36
Derivative	0.20

waiver Data	iype

Portfolio Manager(s)					
Wyatt Lee CEA	Since 2015				

Kimberly DeDominicis. Since 2019.

Advisor Subadvisor Exp. Date

### Notes

The management fee will decline over time in accordance with a predetermined contractual fee schedule, which is set forth under "The Management Fee" in section 2 of the fund's prospectus, with any annual decrease occurring after the end of the fund's fiscal year. The fee schedule can only be changed with approval by the fund's Board of Directors, and, if required by SEC rules, the fund's shareholders.

©2025 Morningstar, Inc., Morningstar Investment Profiles <sup>™</sup> 312-696-6000. All rights reserved. The information contained herein: (1) is proprietary to Morningstar and/or its content providers; (2) may not be copied or distributed and (3) is not waranted to be accurate, complete or timely. Neither Morningstar nor its content providers are responsible for any damages or losses arising from any use of information. Past performance is no guarantee of future performance. Visit our investment website at www.morningstar.com.



ligh

Med

Low

Release Date 03-31-25

T. Rowe Price Associates, Inc.